JOB SEARCH REPORT - FEB 2021

Page 1 of 2 | Who are the people looking for work?

Monthly Users 446

± 52.2%

FILTER

AGE GROUP

GENDER

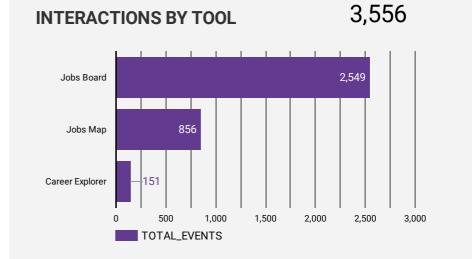
TOOL

JOB-SEEKER

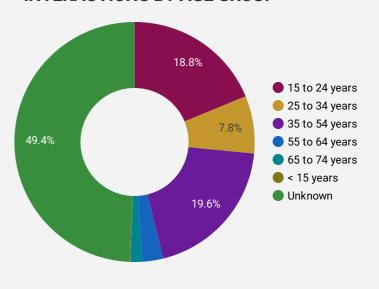
WEBSITE TRAFFIC BY LOCATION

1. Toronto 768 2,416 2. Vaughan 231 1,929 3. Richmond Hill 169 1,540 4. Newmarket 100 1,137 5. Markham 147 528 6. Brampton 163 479 7. Aurora 57 461 8. Mississauga 127 428 9. (not set) 79 329 10. Georgina 22 196 11. Montreal 43 152 12. Whitchurch-Stouffville 10 114 13. London 48 109 14. Barrie 34 103 15. Ashburn 83 103 16. Caledon 15 96 17. Hamilton 35 85 18. Oakville 25 77 19. Ottawa 25 75 20. Halton Hills 5 73 21. A		City	Users	Pageviews ▼
3. Richmond Hill 169 1,540 4. Newmarket 100 1,137 5. Markham 147 528 6. Brampton 163 479 7. Aurora 57 461 8. Mississauga 127 428 9. (not set) 79 329 10. Georgina 22 196 11. Montreal 43 152 12. Whitchurch-Stouffville 10 114 13. London 48 109 14. Barrie 34 103 15. Ashburn 83 103 16. Caledon 15 96 17. Hamilton 35 85 18. Oakville 25 77 19. Ottawa 25 75 20. Halton Hills 5 73	1.	Toronto	768	2,416
4. Newmarket 100 1,137 5. Markham 147 528 6. Brampton 163 479 7. Aurora 57 461 8. Mississauga 127 428 9. (not set) 79 329 10. Georgina 22 196 11. Montreal 43 152 12. Whitchurch-Stouffville 10 114 13. London 48 109 14. Barrie 34 103 15. Ashburn 83 103 16. Caledon 15 96 17. Hamilton 35 85 18. Oakville 25 77 19. Ottawa 25 75 20. Halton Hills 5 73	2.	Vaughan	231	1,929
5. Markham 147 528 6. Brampton 163 479 7. Aurora 57 461 8. Mississauga 127 428 9. (not set) 79 329 10. Georgina 22 196 11. Montreal 43 152 12. Whitchurch-Stouffville 10 114 13. London 48 109 14. Barrie 34 103 15. Ashburn 83 103 16. Caledon 15 96 17. Hamilton 35 85 18. Oakville 25 77 19. Ottawa 25 75 20. Halton Hills 5 73	3.	Richmond Hill	169	1,540
6. Brampton 163 479 7. Aurora 57 461 8. Mississauga 127 428 9. (not set) 79 329 10. Georgina 22 196 11. Montreal 43 152 12. Whitchurch-Stouffville 10 114 13. London 48 109 14. Barrie 34 103 15. Ashburn 83 103 16. Caledon 15 96 17. Hamilton 35 85 18. Oakville 25 77 19. Ottawa 25 75 20. Halton Hills 5 73	4.	Newmarket	100	1,137
7. Aurora 57 461 8. Mississauga 127 428 9. (not set) 79 329 10. Georgina 22 196 11. Montreal 43 152 12. Whitchurch-Stouffville 10 114 13. London 48 109 14. Barrie 34 103 15. Ashburn 83 103 16. Caledon 15 96 17. Hamilton 35 85 18. Oakville 25 77 19. Ottawa 25 75 20. Halton Hills 5 73	5.	Markham	147	528
8. Mississauga 127 428 9. (not set) 79 329 10. Georgina 22 196 11. Montreal 43 152 12. Whitchurch-Stouffville 10 114 13. London 48 109 14. Barrie 34 103 15. Ashburn 83 103 16. Caledon 15 96 17. Hamilton 35 85 18. Oakville 25 77 19. Ottawa 25 75 20. Halton Hills 5 73	6.	Brampton	163	479
9. (not set) 79 329 10. Georgina 22 196 11. Montreal 43 152 12. Whitchurch-Stouffville 10 114 13. London 48 109 14. Barrie 34 103 15. Ashburn 83 103 16. Caledon 15 96 17. Hamilton 35 85 18. Oakville 25 77 19. Ottawa 25 75 20. Halton Hills 5 73	7.	Aurora	57	461
10. Georgina 22 196 11. Montreal 43 152 12. Whitchurch-Stouffville 10 114 13. London 48 109 14. Barrie 34 103 15. Ashburn 83 103 16. Caledon 15 96 17. Hamilton 35 85 18. Oakville 25 77 19. Ottawa 25 75 20. Halton Hills 5 73	8.	Mississauga	127	428
11. Montreal 43 152 12. Whitchurch-Stouffville 10 114 13. London 48 109 14. Barrie 34 103 15. Ashburn 83 103 16. Caledon 15 96 17. Hamilton 35 85 18. Oakville 25 77 19. Ottawa 25 75 20. Halton Hills 5 73	9.	(not set)	79	329
12. Whitchurch-Stouffville 10 114 13. London 48 109 14. Barrie 34 103 15. Ashburn 83 103 16. Caledon 15 96 17. Hamilton 35 85 18. Oakville 25 77 19. Ottawa 25 75 20. Halton Hills 5 73	10.	Georgina	22	196
13. London 48 109 14. Barrie 34 103 15. Ashburn 83 103 16. Caledon 15 96 17. Hamilton 35 85 18. Oakville 25 77 19. Ottawa 25 75 20. Halton Hills 5 73	11.	Montreal	43	152
14. Barrie 34 103 15. Ashburn 83 103 16. Caledon 15 96 17. Hamilton 35 85 18. Oakville 25 77 19. Ottawa 25 75 20. Halton Hills 5 73	12.	Whitchurch-Stouffville	10	114
15. Ashburn 83 103 16. Caledon 15 96 17. Hamilton 35 85 18. Oakville 25 77 19. Ottawa 25 75 20. Halton Hills 5 73	13.	London	48	109
16. Caledon 15 96 17. Hamilton 35 85 18. Oakville 25 77 19. Ottawa 25 75 20. Halton Hills 5 73	14.	Barrie	34	103
17. Hamilton 35 85 18. Oakville 25 77 19. Ottawa 25 75 20. Halton Hills 5 73	15.	Ashburn	83	103
18. Oakville 25 77 19. Ottawa 25 75 20. Halton Hills 5 73	16.	Caledon	15	96
19. Ottawa 25 75 20. Halton Hills 5 73	17.	Hamilton	35	85
20. Halton Hills 5 73	18.	Oakville	25	77
	19.	Ottawa	25	75
21. Ajax 16 61	20.	Halton Hills	5	73
	21.	Ajax	16	61

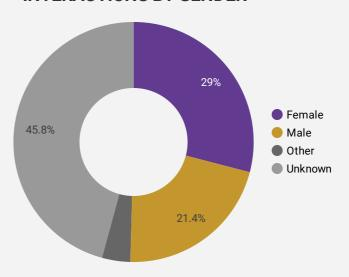




INTERACTIONS BY AGE GROUP



INTERACTIONS BY GENDER



> 1 - 100 / 329 2,416

Source: Job search data is collected from user interactions with the job finding tools on the connect2jobs.ca website.



JOB SEARCH REPORT - FEB 2021

Page 2 of 2 | What kind of jobs are people looking for?

Monthly Users 446

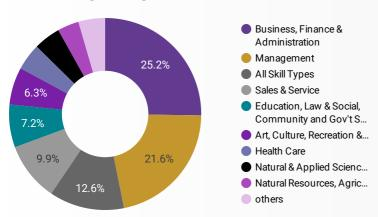
FILTER

AGE GROUP

GENDER

TOOL

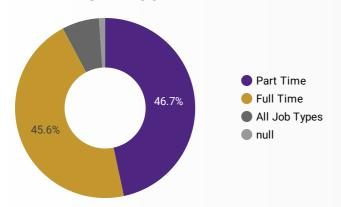
INTEREST BY SKILL TYPE



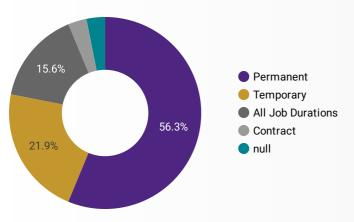
INTEREST BY SKILL LEVEL



INTEREST BY JOB TYPE



INTEREST BY JOB DURATION



TOP EMPLOYERS & AGENCIES

EMPLOYER	POSTINGS *
Kijiji Jobs	104
Orange Star Logistics Inc.	43
Municipality of York	42
MARKHAM STOUFFVILLE HOSPITAL	30
MARZZ ELECTRIC LTD.	18
UPS	18
Jobskills.org	18
YORK REGION DISTRICT SCHOOL BOARD	17
Job Skills Employment and Business Programs	16
STAPLES CANADA	16
ADVANCE FORMING INC.	15
SOUTHLAKE REGIONAL HEALTH CENTRE	15
Robert Half Canada	15
TD BANK	13
CANADIAN TIRE	11

TOP OCCUPATIONS

4-DIGIT NOC CODES	POSTINGS *
Administrative assistants	239
Other customer and information services represe	131
Receptionists	119
Retail salespersons	96
Material handlers	59
Cashiers	51
Delivery and courier service drivers	50
Administrative officers	47
Human resources professionals	41
Food and beverage servers	40
Home support workers, housekeepers and relate	39
Cooks	35
Graphic designers and illustrators	35
Accounting and related clerks	31
Retail and wholesale trade managers	30