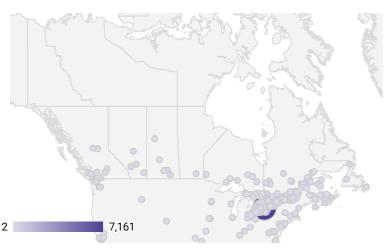


# **JOB SEARCH REPORT - SEP 2022**

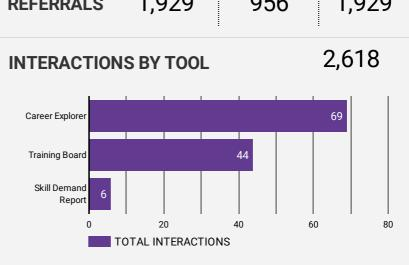
Page 1 of 2 | Who are the people looking for work?

|     | City                   | Users             | Pageviews 🔹                 |
|-----|------------------------|-------------------|-----------------------------|
| 1.  | Toronto                | 1,819             | 7,161                       |
| 2.  | (not set)              | 3,499             | 6,814                       |
| 3.  | Vaughan                | 360               | 2,045                       |
| 4.  | Markham                | 372               | 1,804                       |
| 5.  | Richmond Hill          | 262               | 1,588                       |
| 6.  | Newmarket              | 101               | 612                         |
| 7.  | Mississauga            | 164               | 588                         |
| 8.  | Aurora                 | 86                | 558                         |
| 9.  | Brampton               | 147               | 535                         |
| 10. | Greater Napanee        | 4                 | 460                         |
| 11. | Montreal               | 96                | 312                         |
| 12. | Georgina               | 44                | 288                         |
| 13. | Hamilton               | 82                | 278                         |
| 14. | Whitchurch-Stouffville | 19                | 247                         |
| 15. | London                 | 64                | 244                         |
| 16. | Ottawa                 | 75                | 235                         |
| 17. | Bradford West Gwilli   | 27                | 181                         |
| 18. | Oakville               | 49                | 138                         |
| 19. | Kitchener              | 47<br>1 - 100 / 7 | 134<br>721 <b>&lt; &gt;</b> |

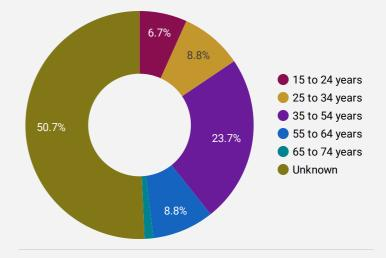


### Source:

Job search data is collected from user interactions with the job finding tools on the wpboard.ca website. Location data is collected by Google Analytics and cannot be filtered using the age range, gender or tool filters at the top of the page.

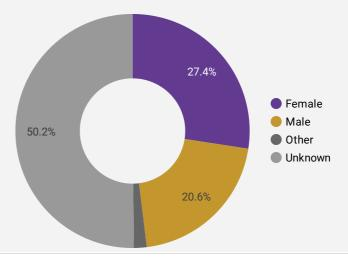


**INTERACTIONS BY AGE GROUP** 



**INTERACTIONS BY GENDER** 

Canada



EMPLOYMENT ONTARIO

Ontario 😵 ONTARIO This Employment Ontario service is Ce service Emploi Ontario est financé en partie par le gouvernement du Canada et funded in part by the Government of Canada and the Government of Ontario. le gouvernement de l'Ontario.

EMPLOI



# **JOB SEARCH REPORT - SEP 2022**

•

Page 2 of 2 | What kind of jobs are people looking for?

Monthly Users 540 **1** 9.1%

FILTER

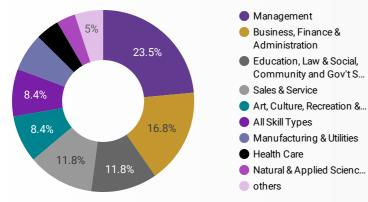
```
AGE GROUP
```

**GENDER** 

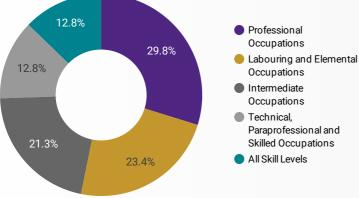
TOOL

# ▼

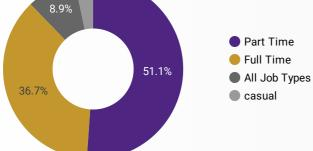
## **INTEREST BY SKILL TYPE**



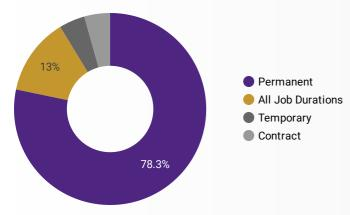
## **INTEREST BY SKILL LEVEL**



# **INTEREST BY JOB TYPE**



# **INTEREST BY JOB DURATION**



# **TOP EMPLOYERS & AGENCIES**

▼

| EMPLOYER                          | POSTINGS •   |
|-----------------------------------|--------------|
| YORK REGION DISTRICT SCHOOL BOARD | 14           |
| Adzuna                            | 12           |
| Walmart Canada                    | 9            |
| Randstad Canada                   | 9            |
| Oak Valley Health                 | 9            |
| SIENNA SENIOR LIVING              | 8            |
| AWIN                              | 7            |
| Bce Inc                           | 7            |
| ROBERT HALF                       | 7            |
| Colas                             | 7            |
| TD BANK                           | 7            |
| City of Markham                   | 6            |
| Chartwell Retirement Residences   | 6            |
| Municipality of Vark<br>1 -       | 50 / 955 🔇 📏 |

# **TOP OCCUPATIONS**

| 4-DIGIT NOC CODES                                 | POSTINGS |
|---|----------|
| Receptionists                                     | 115      |
| Retail salespersons                               | 67       |
| Administrative assistants                         | 64       |
| Other customer and information services represent | 55       |
| Delivery and courier service drivers              | 29       |
| Transport truck drivers                           | 29       |
| Material handlers                                 | 29       |
| Accounting and related clerks                     | 26       |
| Home support workers  housekeepers and related    | 24       |
| Home child care providers                         | 23       |
| Early childhood educators and assistants          | 19       |
| General office support workers                    | 18       |
| Database analysts and data administrators         | 17       |
| Food and beverage servers                         | 17       |
| 1 - 50 / 1  | 171 < >  |